

0

JULY

SEPT

AUG

NOV

OCT

DEC

JAN

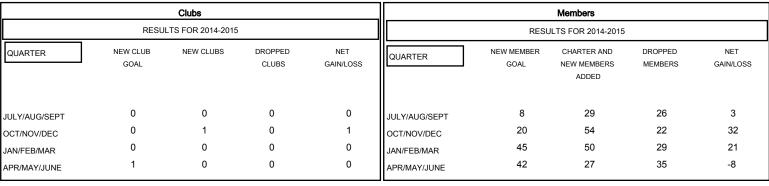
FEB

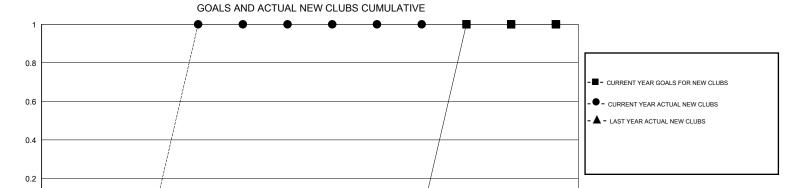
MONTHLY MEMBERSHIP PROGRESS REPORT

District 13 B

Results as of: 6/30/2015





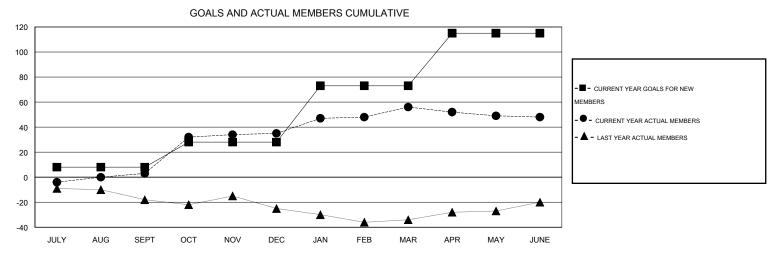


MAR

APR

MAY

JUNE



DROPPED CLUBS: 0		45 CLUBS OF 56 ADDED 1 OR MORE NEW MEMBERS	GENDER DISTRIBUTION MALE 1,475 (76.70%)		
DROPPED MEMBERS			FEMALE	448 (23.30%)	
DECEASED	11	CLICK HERE FOR HEALTH ASSESSMENT DATA			
CLUB CANCELLED	0				376
OTHER	101		HEAD OF HOUSEHOLD 1		184
TOTAL	112		NON-HEAD OF HOUSEHOLD		192